DeMarche BALANCED COMPOSITE

AN

-150%

FOURTH QUARTER 2021

PROFILE:

• Global Balanced Approach

- Composite Assets: \$412 million
- Inception Date: 9/1/2003

Investment Philosophy:

We believe that different economies create different investment markets, and changing markets impact leadership of various asset classes and styles. We exploit these inefficiencies and mispricing to deliver improved, diversified, riskadjusted results through multiple alpha sources.

PROCESS:

- Global Dynamic Asset
 Allocation
- Fundamental & Quantitative Analysis
- Manager Search & Selection
- Relative Valuation
- Tactical Rebalancing
- On-Going Due Diligence

INVESTMENT TEAM:

Tim Marchesi, CFA 32 years experience 15 years on strategy

James Dykstal, CFA 33 years experience 11 years on strategy

Mark Andes 17 years experience 15 years on strategy

CONTACT:

Tom Woolwine, President 913-981-1345 twoolwine@demarche.com www.dms-demarche.com

*see page 3 for definitions

NNUALIZED RETURNS AS OF 12/3	31/2021					
	QTR	1 Year	3 Years	5 Years	10 Years	Since Inception (9/01/2003)
Balanced Composite	2,99	12.05	13.89	10.16	8.42	7.51

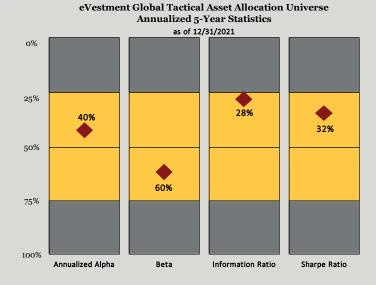
	QIN	Tieai	Jieais	Jieais	TO LEars	(3,01,2003)
🐸 Balanced Composite	2.99	12.05	13.89	10.16	8.42	7.51
60% MSCI ACWI / 40% BlmBarc Universal	4.00	10.39	14.42	10.33	8.57	7.50
Value Added ¹	-1.02	1.66	-0.54	-0.17	-0.15	0.01

5-Year MPT Statistics vs. 60% MSCI ACWI/40% BlmBarc Universal	Balanced Composite
Annualized Alpha	-0.51
Standard Deviation	10.00
Information Ratio	-0.07
Beta	1.04
R-Squared	0.93
Sharpe Ratio	0.90



60% MSCI ACWI / 40% BimBarc Universa

Asset Allocation	Model Portfolio*
Large Cap Value	10.0%
Large Cap Growth	10.0%
Dividend Focus Large Cap	5.0%
Small Cap Value	8.0%
Small Cap Growth	6.5%
Dividend Focus Small Cap	0.0%
International Equity	11.5%
Emerging Markets Equity	12.0%
Investment Grade Fixed Income	8.6%
Emerging Market Debt	2.0%
High Yield Fixed Income	9.0%
Bank Loans	4.0%
Private Credit	1.0%
Commodities	2.0%
Private Real Estate	4.0%
Hedge Fund of Funds	3.0%
Private Equity	2.9%
Ultrashort Bonds	0.5%
Cash	0.0%



eVestment statistics measured against 60% MSCI ACWI/40% BImBarc Universal

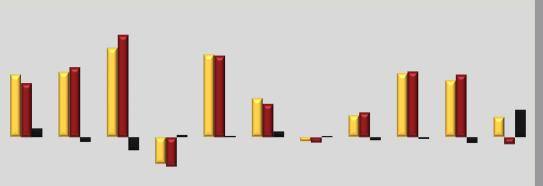
FOR INSTITUTIONAL USE ONLY

Dellarche

BALANCED COMPOSITE

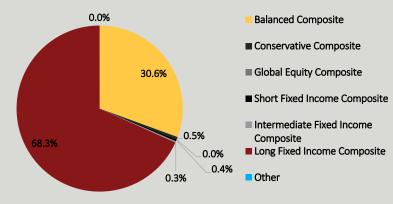
FOURTH QUARTER 2021

CALENDAR YEAR RETURNS AS OF 12/31/2021



	2021	2020	2019	2018	2017	2016	2015	2014	2013	2012	2011
🐸 Balanced Composite	12.05	12.54	17.15	-5.21	15.86	7.50	-0.84	4.20	12.28	10.93	3.89
60% MSCI ACWI / 40% BImBarc Universal	10.39	13.43	19.64	-5.63	15.65	6.42	-1.04	4.79	12.62	12.02	-1.33
Value Added ¹	1.66	-0.90	-2.49	0.42	0.22	1.08	0.21	-0.59	-0.34	-1.10	5.22

Discretionary Investment Strategies



The chart above includes discretionary strategies offered by DeMarche and the percentage of firm assets under management they represent. Factsheets for the other composites are available upon request.

*See page 3 for definitions



Timothy Marchesi, CFA Chief Investment Officer



James Dykstal, CFA Portfolio Manager



Mark Andes Portfolio Manager



Thomas Woolwine

President of Discretionary Management Services, LLC

FOR INSTITUTIONAL USE ONLY

DeMarche

BALANCED COMPOSITE

FOURTH QUARTER 2021

HIGHLIGHTS:

 Seeks to provide a high Information Ratio, high Sharpe Ratio and a lower standard deviation of returns versus the benchmark and peer group strategies

ATTRIBUTES:

- Benchmark: 60% MSCI ACWI Index / 40% Bloomberg Barclays Universal
- Target Cash: 0%-5%
- Active Management Emphasis with Opportunistic Use of Passive Investments

ABOUT DeMarche:

- Registered Investment Advisor
- Founded in 1974
- Research-driven boutique
- Firm AUA: \$21.7 billion²
- Firm AUM: \$1.3 billion

MAILING ADDRESS:

DeMarche 6700 Antioch Rd Antioch Plaza, Suite 420 Merriam, KS 66204

DeMarche Balanced Composite

Period	Total Return (gross-of- fees)	Total Return (net-of-fees)	Benchmark Return	Composite 3- yr Std Dev (gross of fees)		# of Portfolios in the Composite	Internal Dispersion (basis points)	Composite Assets	Total AUM
	(%)	(%)	(%)	(%)	(%)			(\$MM)	(\$MM)
2008	-16.3	-16.6	-23.9	8.0	11.1	<5	-	225	225
2009	22.5	22.0	21.6	12.7	15.1	<5	-	278	323
2010	11.1	11.0	13.2	13.1	16.5	7	221	513	570
2011	3.9	3.7	1.2	11.3	13.9	7	537	507	608
2012	10.9	10.7	12.2	6.9	10.4	6	440	261	381
2013	12.3	12.1	15.2	6.5	8.8	5	814	256	396
2014	4.2	4.0	5.6	4.8	5.7	8	139	188	308
2015	-0.8	-1.0	-0.3	6.1	6.0	10	206	189	300
2016	7.5	7.3	5.3	5.5	5.4	13	268	209	285
2017	15.9	15.7	16.3	5.9	5.9	13	720	241	346
2018	-5.2	-5.4	-5.6	6.6	6.5	8	196	240	322
2019	17.2	16.9	19.6	7.9	7.9	10	367	286	337
2020	12.5	12.4	13.4	16.5	14.2	13	371	360	1,451
2021	12.1	11.7	10.4	15.3	12.8	14	1133	412	1,349

Definition of the Firm: DeMarche was founded in 1974 and is an investment advisor registered with the Securities and Exchange Commission (SEC) that provides investment consulting services to institutional clients. The Balanced Composite is managed by Discretionary Management Services, LLC (DMS), an affiliate of DeMarche. DMS was founded in 2007 and is an investment advisor registered with the SEC that provides investment outsourcing services to institutional clients over multiple investment styles and objectives. Additional information regarding the firm's policies and procedures for calculation and reporting performance returns is available upon request.

Composite Description: The inception date of the composite is September 1, 2003 and the creation date is January 1, 2014. The strategy employs a dynamic "manager of managers" approach utilizing quantitative and fundamental analysis to actively shift around a custom benchmark. The Balanced Composite includes all discretionary accounts with targeted total equity allocations ranging between 37.5% to 72.5%. Accounts are officially included in the composite on the first day of the first full month after initial funding if the account is deemed to be fully invested and transitioned. Prior to October 1, 2019, accounts were only included in the composite if they had a minimum of \$2,000,000 in assets.

Benchmark: The Balanced Composite uses a custom benchmark comprised of 60% MSCI ACWI Index and 40% Bloomberg Barclays Universal Index. Prior to 2018, the benchmark used was comprised of 60% MSCI World and 40% Citi WGBI. Prior to 2015, the benchmark used was comprised of 25% Russell 1000, 10% Russell 2000, 15% MSCI EAFE, 5% MSCI Emerging Markets, 32% Bloomberg Barclays Aggregate, 6% BofA Merrill Lynch High Yield, 5% NCREIF-ODCE and 2% 3-month FTSE T-Bill. The index is fully invested and includes the reinvestment of income. The index returns do not include any transaction costs, management fees, or other costs. All index information has been taken from published sources.

Performance Figures: Performance figures are presented gross of management fees and net of commissions, other transactions costs and underlying fund fees. All reported returns reflect the reinvestment of dividends, interest and other earnings. Actual returns may significantly differ and would be reduced by DeMarche investment management fees, underlying investment manager fees, commissions, and other costs and expenses incurred in the management of an actual account. Due to the nature of our multi-asset class, multi-manager, custom approach to portfolio construction, client guideline restrictions and other factors, there is some dispersion for the returns of accounts included in the composite. Individual client relative objectives may differ from the composites relative objective. Past performance is not a guarantee of future results.

Internal Dispersion: Measured by the arithmetic difference between the highest and lowest gross return earned by portfolios that were members of the composite for the full calendar year. Performance calculated as gross of management fees and net of commissions, other transactions costs and underlying fund fees.

Minimum Account Size: There is no minimum account size required, but there is a minimum annual fee for of \$50,000 per client for discretionary services. Fees and minimums are negotiable.

Model Portfolio: The Model Portfolio represents the asset allocation of a simulated portfolio that would fall into the Balanced Composite. Individual discretionary accounts that are members of the Balanced Composite may not match the asset allocation of the Model Portfolio.

Other Matters: The Balanced Composite does not utilize leverage or derivatives. Underlying investment managers of individual composite constituent accounts may utilize leverage or derivatives. Client accounts are included in the composite calculation when there is performance available for a full month. A description of calculation policies and a list of composite descriptions is available upon request.

Other Definitions: Annualized Alpha is the incremental return of the portfolio when the market is stationary and can be positive or negative. Beta is a measure a portfolio's volatility and is the covariance of the portfolio in relation to the market. A Beta percentile rank of "0" indicates the lowest measure of volatility in relation to the benchmark. The Information Ratio is a measure of the value added per unit of active risk by a portfolio over an index or benchmark. The Sharpe Ratio is a measure of efficiency utilizing the relationship between annualized risk-free return and standard deviation. Up market capture is a measure of a portfolio's performance in up markets relative to the market itself. Down market capture is a measure of a portfolio's performance in down market relative to the market "is a Nasdaq company that provides a suite of cloud-based solutions to help the institutional investing community identify and capitalize on global investment trends, better select and monitor investment managers and more successfully enable asset managers to market their funds worldwide.

¹numbers may not foot due to rounding ²represents total assets under advisement as of December 31, 2021

FOR INSTITUTIONAL USE ONLY